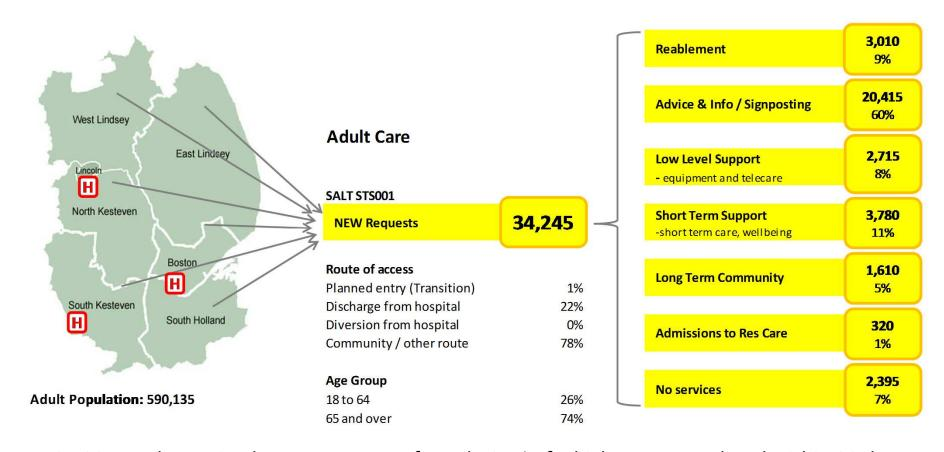
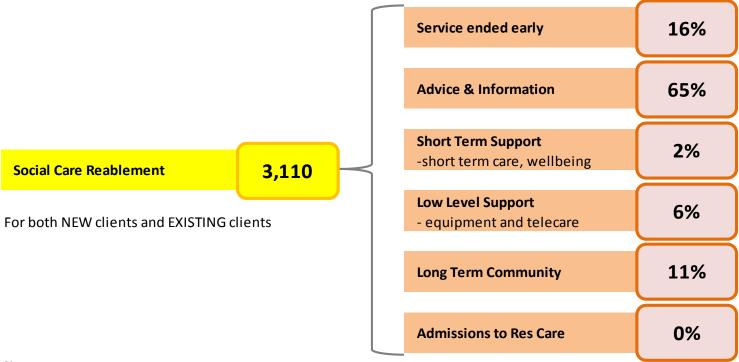
# New requests for support – 2014/15



10,700 people received an assessment of need - 95% of which were completed within 28 days



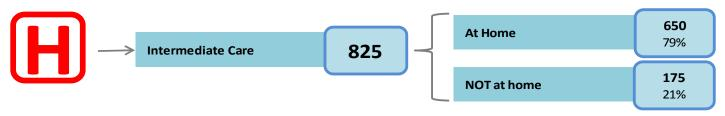
### **Intermediate Care – 2014/15**



#### Note:

Percentages relate to the outcomes achieved during 5 months of activity (925 completed episodes).

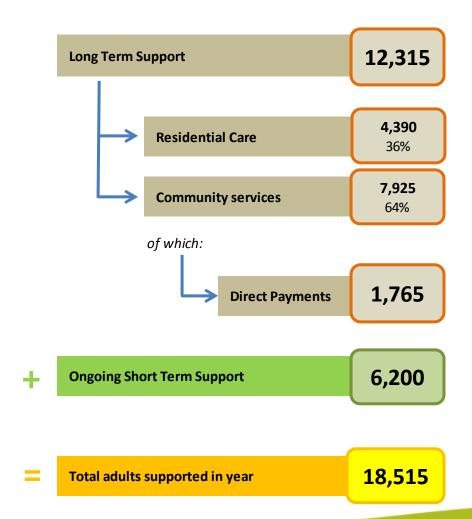
#### Situation 91 days after discharge



Requests from hospital concerning patients aged 65 and over during a sample period (01 Oct to 31 Dec)



# Adults Provision - 2014/15



### **Long Term Support Client Flow**

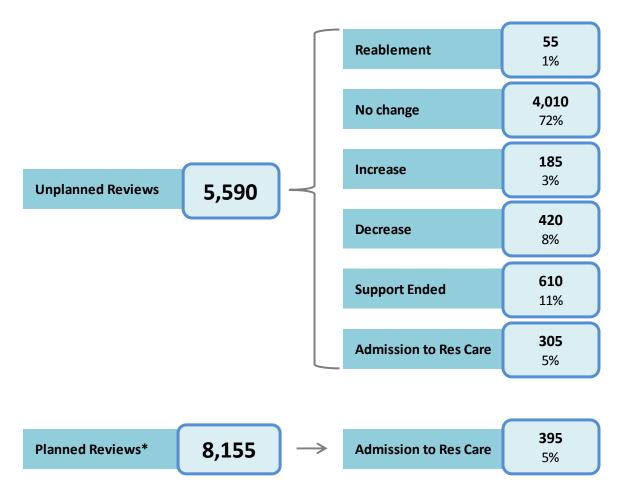
	9	
Total supported in year		12,315
Leavers	-	3,105
Open on 31/03		9,210
Starters	2,265	
In service > 12 mths	6,945	

### By Primary Support Reason & Age Group

	18-64	65+	18+
Physical & Sensory	1,110	8,090	9,200
Memory&Cognition	20	190	210
Learning Disability	1,500	220	1,720
Mental Health	520	370	890
Social Support	90	205	295
Total	3,240	9,075	12,315



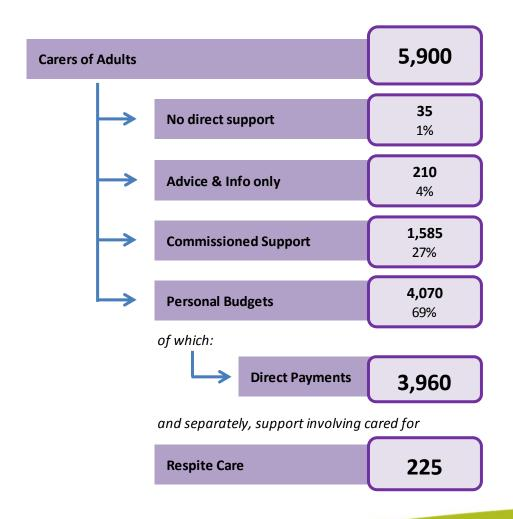
# Review/Re-assessments - 2014/15



<sup>\*</sup>SALT return only requires the sequel of a change in setting to residential/nursing care



# **Carer Support – 2014/15**



### by Age Group of Carer

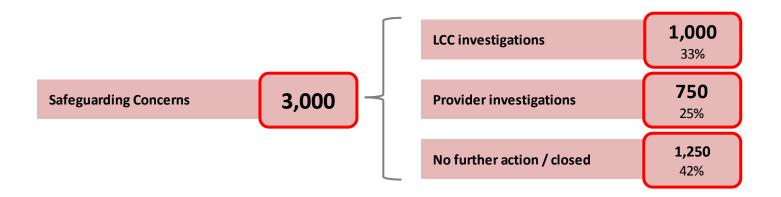
Total	5,900	
Aged 65 or over	3,000	51%
Aged 18 to 64	2,900	49%

### By Primary Support Reason of cared for

Total	5,900	
Other	1,120	19%
Mental Health	420	7%
Learning Disability	475	8%
Memory & Cognition	185	3%
Physical & Sensory	3,700	63%



# Adults Safeguarding - 2014/15



### **Deprivation of Liberty Safeguards (DOLS)**

- 1,600 new applications received during the year
  - 9 fold increase in activity in 2 years
  - Projected to hit 2,400 in 2015/16 (50% increase)
- 700 new applications completed during the year

